

## Easily attachable to an electrical box with easy wiring to a terminal block.



Install in various directions when using for indoor applications.

When installing the WHB, direct the buzzer in a downward direction

Upside-down

# Wall-mount Revolving Warning Light featuring easy wiring with terminal block.

FEATURES

- Has the CE mark and conforms to the requirements (12V, 24V type only) for the EC directive.
- Upright, inverted, and sideways installation allowed for indoors as well as outdoors\*.
- Dome is made from superior weather-resistant and light-translucent acrylic resin.
  - Rotating parabolic reflector to enhance visibility from a distance.
  - Compact motor with high durability and energy-efficient characteristics.
- Vibration-resistant automobile bulb for extended bulb life.
- Main body is made of impact and heat resistant ABS resin.
- Available Colors are Red, Amber, Green, and Blue.
- Uses a terminal block for easy wiring.

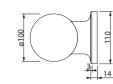
\*WHB installation is upright only for outdoor use.

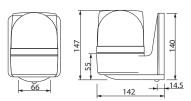
## Specifications

Model	Rated Voltage	Current Consumption	Flash Rate (fpm)	Bulb		Mass
				Ratings	Repl. No.	IVIdSS
WK-12A	DC 12V	0.8A	170	12V 10W	9	550g
WH-24A	DC 24V	0.5A		24V 10W	10	
WK-24A						
WH-100A	AC 100V	0.07A		12V 5W	12	750g
WK-100A						
WH-120A	AC 120V	0.08A				
WK-120A						
WH-200A	AC 200V	0.04A				
WK-200A						
WKB-12A	DC 12V	0.85A		12V 10W	9	550g
WHB-24A	DC 24V	0.5A		24V 10W	10	
WKB-24A						
WHB-100A	AC 100V	0.07A		12V 5W	12	750g
WKB-100A						
WHB-120A	AC 120V					
WKB-120A						
WHB-200A	AC 200V	0.04A				
WKB-200A						

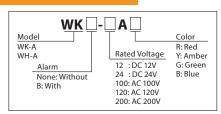
Dimensions

Sideways





### How to Order



Jounting Dimensions

### Mounting Dimensions

