



Revolving Warning Light







Φ82

LED Signal Light featuring energy-saving and enhanced illumination with an LED integrated reflection system.

FEATURES

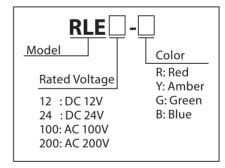
- Indoors allows upright, inverted, and horizontal installation; outdoors allows upright installation only.
- Dome lens is made of superior impact and heat resistant polycarbonate resin.
- · Compact motor with high durability and energy-efficient characteristics.
- LED integrated reflection system for enhanced illumination.
- Energy-efficient and maintenance-free LED array
- Main body is made of impact and heat resistant ABS resin.
- Colors available are Red, Amber, and Green.

Specifications

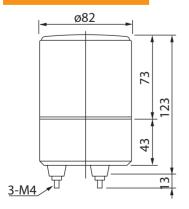
Model	Rated Voltage	Power Consumption	Flash Rate (fpm)	Mass
○ RLE-12	DC 12V	1.7W	120	400g
RLE-24	DC 24V	3.9W		
RLE-100	AC 100V	- 2W		600g
RLE-220	AC 220V			

Available by Special Order

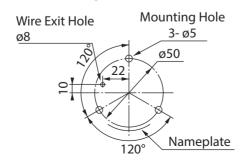
How to Order



Dimensions







(Unit: mm)

127